# Impact of the historical introduction of exotic fishes on the chironomid community of Lake Azul (Azores Islands)

Pedro Miguel Raposeiro<sup>a, ,</sup>, Maria Jesus Rubio<sup>b</sup>, Alba González<sup>a</sup>, Armand Hernández<sup>c</sup>, Guiomar Sánchez-López<sup>b</sup>, David Vázquez-Loureiro<sup>d</sup>, Valentí Rull<sup>b</sup>, Roberto Bao<sup>d</sup>, Ana Cristina Costa<sup>a</sup>, Vítor Gonçalves<sup>a</sup>, Alberto Sáez<sup>e</sup>, Santiago Giralt<sup>b</sup>

- <sup>a</sup> CIBIO, Centro de Investigação em Biodiversidade e Recursos Genéticos, InBIO Laboratório Associado, Pólo dos Açores, Departamento de Biologia da Universidade dos Açores, 9501-801 Ponta Delgada, Portugal
- <sup>b</sup> Institute of Earth Sciences Jaume Almera (ICTJA-CSIC), Lluís Solé i Sabaris s/n, E-08028 Barcelona, Spain
- <sup>c</sup> Instituto Dom Luiz (IDL), Faculdade de Ciências, Universidade de Lisboa, 1749-016 Lisboa, Portugal
- d Centro de Investigacións Científicas Avanzadas (CICA), Facultade de Ciencias, Universidade da Coruña, 15701 A Coruña, Spain
- <sup>e</sup> Department of Earth and Ocean Dynamics, Universitat de Barcelona, Martí i Franquès s/n, E-08028 Barcelona, Spain

**Palaeogeography, Palaeoclimatology, Palaeoecology**, Volume 466, 15 January 2017, Pages 77–88 Received 29 July 2016, Revised 8 November 2016, Accepted 10 November 2016, Available online 12 November 2016

### How to cite:

Raposeiro, P.M., Rubio, M.J., González, A., Hernández, A., Sánchez-López, G., Vázquez-Loureiro, D., Rull, V., Bao, R., Costa, A.C., Gonçalves, V., Sáez, A., Giralt, S., 2017. Impact of the historical introduction of exotic fishes on the chironomid community of Lake Azul (Azores Islands). Palaeogeography, Palaeoclimatology, Palaeoecology 466, 77-88. <a href="http://dx.doi.org/10.1016/j.palaeo.2016.11.015">http://dx.doi.org/10.1016/j.palaeo.2016.11.015</a>

### **Abstract**

Little is known about the effect of top predator introduction in historically fishless communities, especially on remote islands. This issue is important because it might strongly affect climate reconstructions derived from biota assemblages such as chironomids. Head capsule larval remains of chironomids have been studied in a 660 years lacustrine sedimentary sequence from Lake Azul (Sao Miguel Island, Azores archipelago) to assess the extent and timescale of the effect of the predator introduction occurring in this historically fishless lake. Analysis of similarity showed that the chironomid assemblage was statistically different before and after predator introduction (R = 0.78; p < 0.001). Abundance of chironomids was about 40% greater in the fishless lake period compared to the period in the presence of predator. Results show major change in chironomid assemblage coinciding with the first time of goldfish introduction (around 1790 CE), followed by carp (1890 CE) and pike (1979 CE) introductions. The composition of feeding group guilds changed following a pattern characterized by a decrease in abundance of detritivorous and predaceous taxa and an increase in abundance of grazing chironomid taxa. This study suggests that predator introduction was the most important factor affecting the chironomid assemblages in this natural, Azorean fishless lake, but predators did not affect all chironomid species. Other external forcings like major climate oscillations, anthropogenic activities in the catchment basin, and volcanic eruptions seem to play an additional role. The latest stage of the warm and arid Medieval Climate Anomaly (1000-1300 CE) favoured the occurrence of some warm-adapted chironomid taxa, which were absent through the Little Ice Age (ca. 1450-1850 CE) cool period.

Keywords: Fishless lakes; Predator introductions; Chironomids; Climate change; Oceanic islands

# **Highlights**

- The introduction of top predators markedly affects the chironomid assemblages of lacustrine ecosystems
- Fish introduction changed the composition of the chironomid assemblage via direct predation impact and cascading impact
- Climate oscillations and anthropogenic activities play a secondary role in shaping and structuring the biotic communities
- *Micropsectra* group and *Polypedilum nubifer*-group, seem to be more sensible to the introduction of top predators
- *Chironomus plumosus*-type, owing to their ecological warming requirements, seem to be more triggered by climate fluctuations.

### 1. Introduction

Today it is accepted that the introduction of nonnative species is one of the main threats to autochthonous biodiversity globally and one of the major reasons for the worldwide biodiversity decline (e.g. Mooney and Cleland, 2001 and Vitousek et al., 1996). Among these introductions, there is the particular case of freshwater fishes' introductions into highly restricted, susceptible and vulnerable environments, such as lakes (Fritts and Rodda, 1998, Gurevitch and Padilla, 2004 and Sax et al., 2002). The disastrous ecological consequences of these introductions are direct and indirect impacts on food web structure and ecosystem function (Findlay et al., 2005). In lakes, a strong effect of top predators is common, with direct impacts on the diversity and abundance of prey populations (e.g., native fishes or invertebrates) and cascading effects down to lower trophic levels (Bystrom et al., 2007 and Findlay et al., 2005). For example, introducing planktivore fishes in a fishless lake can decrease zooplankton densities, lowering grazing pressure phytoplankton and resulting increased chlorophyll a concentration and consequently reduced water clarity (Buchaca et al., 2011, Findlay et al., 2005 and Skov et al., 2010). Also, increased nutrient availability through sediment disturbance and excretion by fish has direct effects on primary producers (quantity and diversity) and subsequent bottom-up consequences on food webs (Du et al., 2015). On the other hand, climate reconstructions developed from transfer functions that use biological

assemblages, such as chironomids and diatoms (Fritz et al., 1991 and Heiri et al., 2014), assume that the main driver that triggers the observed oscillations in their assemblages is climate fluctuations. Therefore, the introduction of top predators in lacustrine ecosystems might have significant effects on these climate reconstructions. To our best knowledge, these possible effects have not been properly assessed.

Oceanic islands are considered fragile ecosystems and highly vulnerable to biological invasion such as introduction of non-native species (Sax and Gaines, 2008). The Azores is a remote oceanic archipelago located in the middle of the Atlantic Ocean where fishless lakes were common landscape features before human settlement.

In the Azores archipelago, biodiversity impairment is a well-recognized consequence of biological invasions man-mediated resulting from introductions, especially of terrestrial flora (Silva et al., 2008). The impact of several fish introductions made between the late 19th and early 20th centuries (Flor de Lima, 1993 and Vicente, 1956) in the naturally fishless Azorean lakes is poorly studied (Skov et al., 2010) although ecological problems in Azorean freshwater lakes are known to be a consequence of the recent introduction of exotic species the weed *Egeria* such as crayfish Procambarus clarkii (Costa et al., 1996), limpet Ferrissia and the freshwater fragilis (Raposeiro et al., 2011a). Azorean lakes have simple food webs and low diversity typical of remote island systems ( Matias al.. 2016, Raposeiro et al., 2012 and Raposeiro et al., 2016). Chironomids, one of the most abundant and diverse families of freshwater macroinvertebrates in archipelago (Raposeiro et Azores 2011b and Raposeiro et al., 2009), are an important element in aquatic food webs, constituting approximately 50% of secondary production in lakes (Armitage et al., 1995). Consequently, chironomids play a crucial role in benthic food webs and in the trophic structure of ecosystems (Armitage et al., 1995). Chironomids are important prey for fish, but also play a key role as macroinvertebrate predators (Armitage et al., 1995). For example, predaceous Procladius culiciformis (Linnaeus) exhibited a positive feeding preference for ostracods, cladocerans and chironomids, and a negative choice for rotifers (Vodopich and Cowell, 1984). Chironomids are also sensitive to a variety of disturbances of anthropogenic and natural origin including changes in land use (Belle et al., 2016 and Raposeiro et al., 2011b), climate (Heiri et al., 2011 and Verbruggen et al., 2011), nutrient input (Brooks et al., 2001 and Langdon et al., 2010), and predation pressure (Gilinsky, 1984, Goyke and Hershey, 1992 and Skov et al., 2010).

The chitinised head capsules of chironomid larvae are well preserved in lake sediments (Skov et al., 2010), which make chironomids useful ad indicators of past environmental conditions (Walker et al., 1995 and Cao et al., 2014) allowing us to uncover the main paleoecological and paleolimnological oscillations that have taken place in lake ecosystems. They can be useful proxies for past introductions and changes in fish population as the subfamily Tanypodinae includes both free-swimming and crawling predators (Vallenduuk and Moller Pillot, 2007) whose abundances are largely influenced by fish predation (Skov et al., 2010). Despite the potential of fossil chironomids as proxies for past fish introductions, there has been scarce information to reconstruct ecological conditions for this indicator group based on information from sedimentary archives (Skov et al., 2010).

In spite of morphological similarities of chironomid larvae, they display more differences in feeding strategies than any other aquatic insect group, and they can be grouped in several general feeding categories (Berg et al., 1995). Feeding groups (e.g. predators, grazers, detritivores) have been assigned for each taxon as in Wilson and Ruse (2005) and more recently in the work of Moller Pillot for the Netherlands and Adjacent Lowlands (Moller Pillot, 2009, Moller Pillot, 2014 and Vallenduuk Moller Pillot, 2007). The classification chironomid larvae into functional feeding groups is a useful tool that enhances our understanding of lake nutrient cycling and trophic interactions that impact lake integrity and function (Blocksom et al., 2002). Moreover, changes in the trophic state of a lake are often followed by shifts of chironomid assemblages (Frossard et al., 2014 and Frossard et al., 2013).

In this study, we address the effects of the introduction of top predators (fish) in Lake Azul (Azores archipelago) using a paleoecological approach to quantify chironomid remains in lake sediments before and after the historical introduction of predators. We hypothesized that the introduction of predators would lead to (i) a decrease in head capsule abundance of chironomids in sediments, due to direct predation on chironomid assemblages (Skov et al., 2010), (ii) an alteration in the composition of chironomid assemblages (Johnson et al., 1990), and (iii) an alteration in the functional guilds of diversity of feeding chironomid assemblages (Armitage et al., 1995).

# 1.1. Lake Azul geographic and limnological settings

The Azores archipelago is a group of nine oceanic volcanic islands located in the mid North Atlantic, roughly 1500 km from Europe and 1900 km from America (Fig. 1a, b). At the western end of São Miguel Island lies the Sete Cidades volcanic caldera (Fig. 1c) which is occupied by eight craters, four of them partially filled by lakes. The greatest lakes inside the caldera are Lake Azul and Lake Verde, which are hydrologically connected but separated

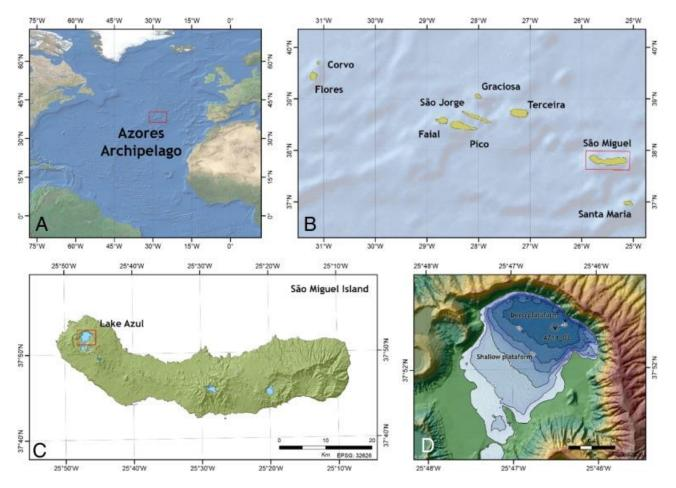


Fig. 1. Geographical location of the study lake, Lake Azul, São Miguel, Azores, Portugal. a) - Azores Archipelago in the Atlantic Ocean highlighted by a square; b) Location of São Miguel island; c) Location of Lake Azul; d) - Location of AZ11\_02 in Azul lake.

as sedimentary basins by a shallow and narrow substratum threshold. Lake Azul has a surface area of 4.35 km2, 28 m of maximum depth and is located at 259 m above sea level. The lake basin has two main morphological areas (Fig. 1d): (1) a shallow platform (from 0 to 12 m depth) occupying the southwestern part of the lake, and (2) a deep plateau, 25–28 m deep, in the northeastern part of the lake.

Limnological data for Lake Azul covers the last 30 years, with a more complete and detailed dataset for the last 10 years (Table 1). Based on these observations and data from Medeiros et al. (1983) and Gonçalves (2008), Lake Azul is a mesotrophic, monomictic lake, with a well-developed thermocline between April and September at 11–20 m of water depth. The

macrophyte community is dominated by the exotic Egeria followed densa, the native Myriophillum alterniflorum in the shallow zones of the lake. The recent phytoplankton communities are dominated by green (Chlorophyceae and *Zygnematophyceae*) and diatoms (Bacillariophyceae). The most dominant planktonic diatom is Aulacoseira ambigua. A diverse benthic diatom community is present in epilithic and epiphytic habitats. Achnanthidium minutissimum, Encyonopsis cesatii, Navicula notha are the most abundant benthic diatoms (Gonçalves, 2008). Chironomids dominate the benthic invertebrates, followed by Oligochaeta and by invasive gastropods (Raposeiro et al., 2011a and Raposeiro et al., 2016).

**Table 1.**Physical and chemical characteristics of Lake Azul (mean values from 2003 to 2013; data compiled from Regional Monitoring Programme).

Variable	Value
Environmental	
Altitude (m)	260
Surface area (Km <sup>2</sup> )	3.6
Drainage area (ha)	506
Non native floret area (%)	20
Scrub area (%)	71
Water chemistry	
Temperature (°C)	16.4
pН	7.5
Conductivity (µS/cm)	95.0
Oxygen (% saturation)	81
Transparency (m)	3.5
Chlorophyll $a$ epilimnion ( $\mu g l^{-1}$ )	44.7
Alkalinity (mg $CaCO_3 l^{-1}$ )	25.2
Total nitrogen (mg N l <sup>-1</sup> )	0.39
Total phosphorus ( $\mu g P I^{-1}$ )	0.018

### 1.2. Historical data on fish introductions in the lake

Since the establishment of the first settlers on São Miguel Island, lakes have been affected by anthropogenic disturbances, including predator introductions (see Table 2). According to Kottelat (2007),the goldfish Carassius Freyhof auratus (Linnaeus, 1758) may have arrived from the Portugal mainland in 1611 CE and the first reference in Azorean literature was in 1792 CE for Furnas Lake (Valois and Silva, 1886). These authors say "a few years ago, someone introduced the fish that existed in tanks into the surrounding lakes, which have reproducing considerably". Later, Godman (1870) stated: "At some time these lakes (Sete Cidades lakes and Furnas Lake) have been stocked with Goldfish (Cyprinus auratus), which have since increased in number that they literally swarm so that I can hand-catch them easily". The fish stocking in Azorean lakes started in 1879 CE and Lake Azul was not an exception (Vicente, 1956). In this lake, Achondrostoma oligolepis (Robalo, Doadrio, Almada & Kottelat, 2005) was introduced, followed by Salmo trutta fario Linnaeus, 1758 and Salmo stomachicus Günther, 1866, 1880 CE in and 1882 CE, respectively. Later, in 1889 CE, Salmo trutta lacustris Linnaeus, 1758 was introduced. According to Moreira da Silva and Cabral (1983), these latter three species did not become established due to the lack of spawning zones. Two varieties of carp (common and mirror carp - Cyprinus carpio carpio Linnaeus, 1758) were introduced in Lake Azul in 1890 CE. The last introductions in the nineteen-century were the largemouth bass, Micropterus salmoides (Lacepède, 1802) and the European perch, Perca fluviatilis Linnaeus, 1758, in 1898 CE. Later, regional forest services (Junta Geral Distrital de Ponta Delgada), introduced 1941 CE the rainbow trout, Oncorhynchus mykiss (Walbaum, 1792), but this species did not become established (Moreira da Silva and Cabral, 1983). The same institution twice introduced the Northern pike, Esox lucius Linnaeus, 1758, in 1979 CE and 1991 CE for recreational purposes. The Pike-perch - Sander lucioperca (Linnaeus, 1758), was also introduced by these services in 1981 CE, without success (Flor de Lima, 1993). The last successful introduction was conducted in 1982 CE with the transfer of Roach, Rutilus rutilus (Linnaeus, 1758), from Lake Furnas (where it was introduced in 1885 CE) to Lake Azul (Moreira da Silva and Cabral, 1983). To our knowledge, no data are available on the abundance in terms of biomass, on communities of Lake fish Azul, however, C. carpio is the most abundance species, in similar Azorean lakes (Bio et al., 2008 and Skov et al., 2010).

**Table 2.**Predator introductions ordered by chronology of introduction in Lake Azul. ANOSIM groups were established according to the time of introduction.

Year	Fish introductions	Common name	ANOSIM group	Reference
Before	Fishless		Fishless	Fructuoso (1977)
1791				
1792	First reference of presence	Goldfish	Goldfish	Valois and Silva
	of C. auratus			(1886)
1879	A. oligolepis	Ruivaco	Carp	Vicente (1956)
1880	S. trutta fario $^{\square}$	Brown trout		
1882	S. $stomachicus^{\square}$	Gillaroo		
1889	S. trutta lacustris $^{\square}$	Brown trout		
1890	C. carpio carpio	Carp		
1898	M. salmoides	Largemouth bass		
	P. fluviatilis	European perch		
1941	$O.\ mykiss^\square$	Rainbow trout	_	Vicente (1956)
1979	E. lucius	Pike	Pike	Flor de Lima (1993)
1991				
1981	S. lucioperca $^{\square}$	Pike-perch		
1983	R. rutilus	Roach		

<sup>\*</sup>Failed introductions - not established in the wild.

### 2. Material and methods

### 2.1. Coring, sampling and organic chemistry

A coring campaign in Lake Azul was conducted in September 2011 and a total of 15 cores, up to 1.70 m long, were retrieved using a 60 mm diameter UWITEC gravity corer from UWITEC floating platform. All cores were sealed, transported to the laboratory and kept in a cold room at +4 °C until their opening.

All cores were split longitudinally in two halves and lithologically described to establish the main sedimentological features, and lithologically correlated in order to select the best core to conduct the paleoenvironmental reconstructions (Rubio-Inglés et al., submitted). Core AZ11 02 (1.70 m long) located in the deep basin of the lake (Fig. 1d), was chosen to perform lithological, geochemical, chronological and biological analyses. AZ11 02 was photographed using the highresolution CCD camera of the XRF AVAATECH core scanner of the Universitat de Barcelona (UB, Spain) and subsampled to characterize the Lake Azul sediments using a multiproxy approach.

Samples for bulk organic geochemistry were obtained every 1 cm, manually ground using an agatha mill and analyzed for total carbon (TC) and total nitrogen (TN) (RSD, 5% of the measurements) a Finnigan delta Plus EA-CF-IRMS spectrometer at the Centres Científics i Tecnològics of the Universitat de Barcelona (SCT-UB). Additionally, mineralogical analyses were carried out every centimeter by X-ray diffraction (XRD) using an automatic X-ray diffractometer SIEMENS-D500, Cu-Kα, 40 kV, 30 mA and graphite monochromator at the Institute of Earth Sciences Jaume Almera (ICTJA-CSIC, Spain) in order to check the carbonate content of the sediments. The carbonate content was below the detection limit of the XRD, and consequently, TC was considered to be equal to Total Organic Carbon (TOC).

The chronology model was based on both a 210<sup>Pb</sup> profile and five radiocarbon AMS dates (Fig. 2). The 210<sup>Pb</sup> in excess activity was determined by alpha spectrometry at the Department of Physics, Institute of Science and Environmental Technology (Autonomous University of Barcelona) for the first 21 cm of the AZ11\_02 core in order to obtain the sedimentation rate changes for the last 100 years.

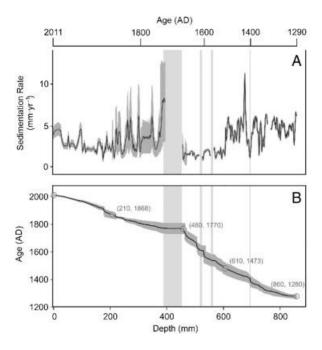


Fig. 2. A) Sedimentation rate profile from the core AZ11\_02; B) Age model profile obtained from the application of the Novel Dynamic Age Model (adapted from Rubio-Inglés et al., submitted). Vertical grey bands correspond to rapid (instantaneous-like) flood events.

The age model of the rest of the core was built using five AMS 14C dates analyzed at Beta Analytic Inc. (Miami, Fl, USA). The radiocarbon dates were calibrated using the CALIB 7.0 and the IntCal13 curve (Reimer et al., 2013) and selecting the median of the 95.4% distribution (2σ probability interval). Owing to the lack of plant macrofossil remains, concentrated bulk palynological material was selected for radiocarbon dating.

### 2.2. Lake sedimentary record and dating

The entire lacustrine sedimentary sequence of Lake Azul was 1.7 m long in the deep offshore part of the lake, overlying a hard layer of volcanic rocks unit (ash and lapilli). Three very thin muddy lacustrine layers, between 133 cm and 108 cm of core depth, were found interbedding the uppermost part of this volcaniclastic unit (Rubio-Inglés et al., submitted) (Fig. 3). Over this, volcanic deposits and, from the base to the top of the sedimentary record, three lithological lacustrine units were recognized. Unit 2 (from 103 to 85 cm) is composed of light grey laminated mud, rich in volcanic particles. This unit is interpreted as fine clastic deposits reworked from previously deposited volcanic ash sediments in the catchment. Unit 3 (from 85 to 61 cm) is formed from brown-greenish laminated fine to coarse silts and brown mud with frequent dark layers rich in terrestrial vascular plant debris and barren of chironomids and diatoms. Unit 3 has been interpreted as relatively shallow lacustrine deposits. Unit 4 (from 61 to top of the sequence) is made up of strongly to poorly laminated light silty clays. This last unit has been interpreted as relatively deep fine lacustrine deposits interbedding lobe deposits generated by gravity currents, as flood events favoured in the steep lake margins by the strong precipitation events and by human activities in the catchment.

The chronological model was built using a new agedepth modelling approach called Dymanic Age Model (DAM), based on both 210<sup>Pb</sup> profile and radiocarbon dates (Rubio-Inglés et al., submitted). The DAM calculates the age of the samples of a given historical sequence distributing the time along the profile according to the amount of terrigenous material present in the samples. The radiocarbon date of the base of Unit 2 indicates that the lacustrine sedimentary sequence accumulated over the last ca 660 cal. years BP (Fig. 2). Furthermore, this radiocarbon date also confirms that uppermost volcanic unit corresponds to the last recorded Sao Miguel eruption in island dated  $660 \pm 60$  years BP (Queiroz et al., 2008).

### 2.3. Chironomid analyses

Analysis of the chironomid larval head capsules was conducted on subsamples of 2 cm<sup>3</sup>, following the procedure described by Brooks et al. (2007). The samples were deflocculated in 10% KOH, heated to 70 °C for 5 min, sieved and separated into two size fractions (90 and 212 µm). Head capsules (HC) were sorted under a stereo-microscope  $(40 \times$ magnification - Zeiss Stemi). Chironomid larval head capsules were mounted with Euparal mounting medium and identified using a microscope at 100 ×-400 × magnification (ZEISS AXIOIMAGE A1). Identification of HC was mainly based on mentum characteristics, as described in Brooks et al. (2007), and was done to the lowest taxonomic resolution, usually species morphotypes, using Brooks et al. (2007) taxonomical nomenclature. The relative abundance of each taxon was presented as a percentage of the total abundance in centimeter.

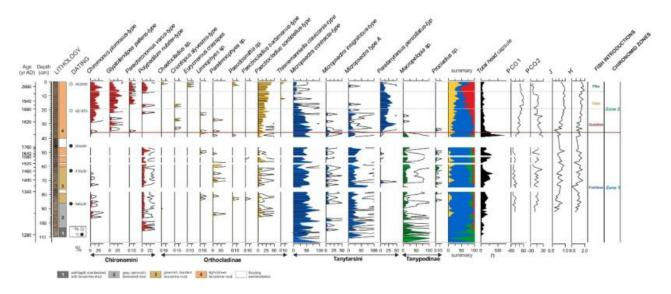


Fig. 3.

Palaeolimnological data from Azul Lake. Chironomid remains are indicated as percentages of head capsules are concentration per gram. The colours are different chironomid families/subfamilies (red – Chironomini; yellow – Orthocladinae; blue – Tanytarsini; green – Tanypodinae). Horizontal white bands represent flood events removed from the analyses.

# 2.4. Statistical analyses

The multivariate analyses were performed in PRIMER v6.0 (Clarke and Gorley, 2006). Absolute abundance data was fourth root transformed prior to analyses to reduce the influence of very abundant taxa (Clarke and Gorley, 2006), and a resemblance matrix was subsequently formed using a Bray-Curtis measure. Cluster analysis was used to identify groups of chironomid assemblages and a SIMPROF test (test for significant sign of assembly among samples that have no pre-defined grouping) was applied to detect significant zonations. The null hypothesis of no internal group assembly in the full set of samples was rejected when the significance level (p-value) was < 0.01. ANOSIM was used to test for significant differences between, before and after fish introduction groups and to assess the differences between the distinct groups introductions (see Table 2). The groups were defined according to the timing of introduction of fish species or fish groups (in close temporal proximity e.g. Carp and Pike group), based on historical literature. These introductions were grouped in four general categories (Table 2). Fishless group (115-36 cm), defined by the absence of fish communities (115-36 cm); Goldfish group (35-20 cm), defined by the introduction of the Carassius auratus around 1792 CE; Carp group (20–8 cm), defined by the introduction of Achondrostoma oligolepis, Salmo stomachicus, Salmo trutta lacustris, Cyprinus carpio, Micropterus salmoides and Perca fluviatilis; and Pike group (7–0 cm) defined by the introduction of Esox lucius, Sander lucioperca and Rutilus rutilus. ANOSIM is a non-parametric analysis which tests for whether differences among samples within pre-defined groups. According to Clarke and Gorley (2006), R values range between – 1 and 1; a value of 1 indicates high levels of within group similarity, while -1 indicates that similarity levels between samples across groups are higher than within groups.

PERMDISP compares the variation in measures of assemblage similarity between groups (Anderson and Braak, 2003 and Anderson et al., 2008). Low dispersal reveals more similar assemblages across sampling intervals within that group while groups with more variable assemblage similarity measures heterogeneous indicate more chironomid assemblages. SIMPER analysis was applied to the whole data matrix to identify the species contributing the most to the formation of the clusters of taxonomic groups (Clarke and Gorley, 2006). Principle Coordinates Ordination (PCO) using Bray-Curtis similarity was used to visualize the structure of chironomid assemblage and feeding groups

patterns in the sediment record. The feeding groups were reported for each taxon based on the recent studies on chironomid autecology (Moller Pillot, 2009, Moller Pillot, 2014, Vallenduuk and Moller Pillot, 2007 and Wilson and Ruse, 2005).

For data analyses, some samples of Unit 1 (between 104 and 115 cm of core depth) and samples from the bottom of Unit 2 - reworked volcaniclastic material (from 93 to 103 cm of core depth), as well as the samples from flood event deposits (between 40 and 44 cm and at 53, 58, 60 and 63 cm of core depth - see Fig. 3), were removed because all of these deposits are considered to be instantaneously deposited due to flash flood processes (Rubio-Inglés et al., submitted).

### 3. Results

# 3.1. Chironomid assemblages in Lake Azul sediments

A total of 19 Chironomidae taxa distributed among 15 genera and 3 subfamilies were identified from the head capsules present in the sediments of core AZ11-02 (Fig. 3). The Orthocladiinae and Chironominae showed the greatest richness (9 and 8 taxa, respectively) followed by Tanypodinae (2 taxa). *Micropsectra contracta*-type (occurred in 84% of samples), *Psectrocladius sordidellus* type (67%) and *Micropsectra* type A (64%) were the dominant taxa in the studied core. Subdominant taxa varied substantially but generally included *Polypedilum nubifer*-type, *Macropelopia*-type and *Chiromonus plumosus*-type.

Abundance of chironomid HC showed large variations along the core, ranging from 0 to 127 head capsules per cubic centimeter ( $HC \cdot cm^{-3}$ ) of sediment (mean of  $5.4 \ HC \cdot cm^{-3}$ ). Also, chironomid taxon richness exhibited large variation along the core, with a maximum number of 9 taxa (65 and 83 cm core depth) and a minimum of 0, during both the flood and volcanic instantaneous events. The cluster analysis indicated a split into two significantly different zones (Fig. 4, SIMPROF Global test  $\pi = 5.29$ , p < 0.01 – core depth 37 cm). SIMPER analysis revealed a dissimilarity of 63.4% between these two zones (Table 3). *Micropsectra* 

contracta-type (22.7% - Zone 1), Micropsectra type A (15.6%- Zone 1), Paratanytarsus penicillatus-type (13.7% - Zone 2), Psectrocladius sordidellus-type (13.4% - Zone 2) and Chiromonus plumosus-type (8.2% - Zone 2) were the species that contributed most to the dissimilarity.

The differences in assemblage composition between the two zones were further supported by the PCO analyses. The first two PCO axes explained 82.6% of total variation (Fig. 5a). The first axis of the ordination (71.3% of total variation) is the only significant axis and it separates the two different zones revealed by the SIMPROF. Therefore, the two chironomid zones are:

Zone 1: ca. 1290 – ca. 1780 CE (115–37 cm)

Zone 1 comprises the lower part of the core which corresponds to lithological units 1, 2 and 3 with 69.5% average similarity (Table 3). The zone is characterized by the dominance of oligotrophic-mesotrophic, oxyphilous and detritivore species, such as *Micropsectra contracta*-type (48.9%) and *Micropsectra* type A (24.6%), as revealed by the negative PCO1 scores. Assemblages also included the predator *Macropelopia* type (10.2%) and the detritivore *Polypedilum nubifer*-type (4.7%). Head capsules abundances are generally high in this zone, ranging from 9 to 127 HC·cm<sup>-3</sup> and an average of 34 HC·cm<sup>-3</sup> (Fig. 3).

On the other hand, Shannon Diversity (H') and Pielou's evenness (J') indexes are generally low in this zone with an average of 1.3 and 0.8, respectively. These results indicate dominance by relatively few taxa.

The percentage of TOC of this zone is low, ranging from 0.5 to 1.6% wt and an average of 0.9% wt (Fig. 6). In the bottom sediments TOC content increases gradually toward the top of this zone. Both the percentage and trend of nitrogen (TN) are similar to that of TOC (Fig. 6). With an average of 0.1% the percentage of nitrogen content ranges from 0.1 to 0.2%. According to historical sources and the chronological model of the core, all samples from this zone were deposited during the period that fish communities were absent.

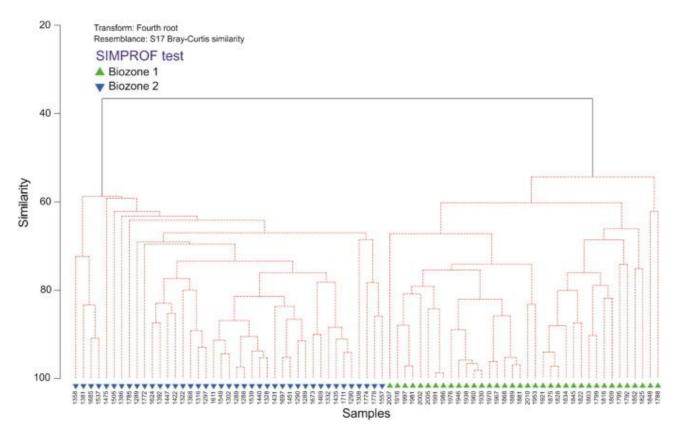


Fig. 4. Biostratigraphic zone resulting from: Cluster analyses of chironomid data according to their similarity. Similarity profile (SIMPROF) permutation tests were used to test for significant differences in the hierarchical cluster structure (i.e., the red dotted lines) at the 99% level.

**Table 3.**Summary of SIMPER analysis results on the occurrence and relative abundance of chironomid taxa.

Taxa	Average abundance	Average abundance	% Contribution to	Cumulative %
	Zone 1	Zone 2	dissimilarity	contribution
Average dissimilarity: 63.43				
Micropsectra contracta-type	48.9	22.8	22.7	22.7
Micropsectra type A	24.6	3.9	15.6	38.2
Paratanytarsus penicillatus-type	0.4	19.4	13.7	51.9
Psectrocladius sordidellus-type	4.6	22.7	13.4	65.4
Chiromonus plumosus-type	0.6	11.8	8.2	73.6
Glypotendipes pallens-type	0.0	10.5	7.6	81.2

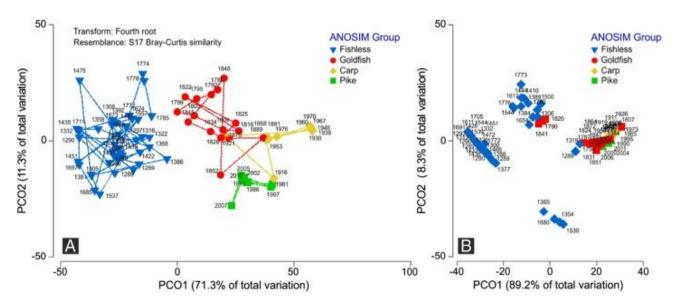


Fig. 5. Principal Coordinate Ordination (PCO) of first and second axes relating the introductions to A) chironomid assemblages B) chironomid feeding group composition.

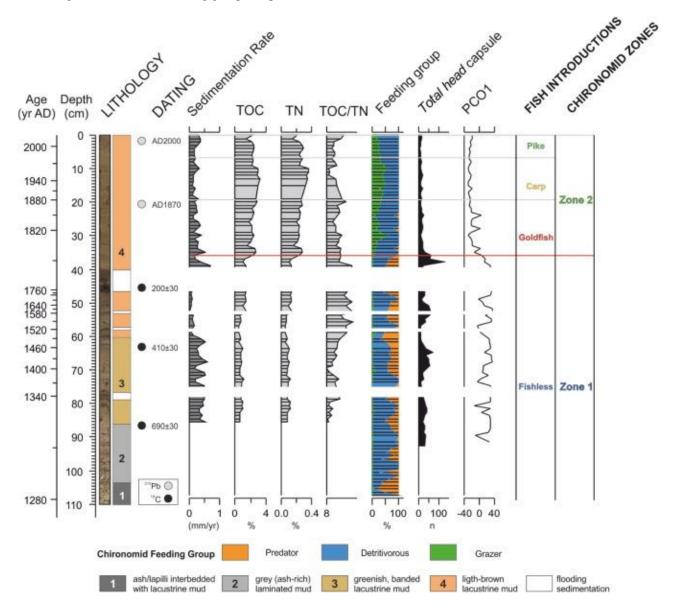


Fig. 6. Palaeolimnological data from Azul Lake. Horizontal white bands represent flood events removed from the analyses.

Zone 2 corresponds to the uppermost part of the studied core, mostly formed by sediments of the lithological unit 4 and with an average similarity of 66.6%. Several important and abrupt changes occur in Zone 2. A progressive decrease in the concentration of HC, reflected by the decrease of detritivorous taxa, such as Micropsectra contractatype and *Micropsectra* type A (from 48.9% 22.8%; from 24.6% to 3.9%), was observed. These replaced gradually detritivore *Psectrocladius sordidellus*-type (22.7%) and the grazer Paratanytarsus penicillatus-type (19.3%). In addition, an increase of detritivore/grazers, hypoxia-tolerant, eutrophic species like *Chiromonus plumosus*-type (11.82%) pallens-type and *Glypotendipes* observed and associated with positive PCO1 scores. This biostratigraphic zone is also characterized by appearance the of other eutrophic taxa: Parachironomus varus-type (2.7%)and Cricotopus sylvestris-type (0.7%), which is reflected in the increase of the Shannon Diversity index (H'), to an average of 1.5. An increase in the Pielou's evenness (average = 0.9) was also observed, reflecting taxonomic homogenization. The TOC percentages of this zone are higher than that of Zone 1, ranging from 1.5 to 2.4% wt, with an average of 2.4% wt. A similar pattern was observed for TN. According to both the chronological model of the core and the historical sources, sediments of all samples contained in this zone were deposited within the period where the fish communities were present.

3.2. Community relationships between chironomids and predator introduction

### 3.2.1. Taxonomic composition

ANOSIM analysis showed that the chironomid assemblages were statistically different before and

after predator introduction (R = 0.88; p < 0.001). comparison revealed that the introduction (Caurassius auratus) around 1790 resulted in highly significant differences in chironomid assemblages (R = 0.82; p < 0.001; Table 4) and high dissimilarities between the Fishless vs Goldfish group (53.2%). The comparison between the Fishless and the Goldfish groups identified five good discriminating taxa: Micropsectra type A, Paratanytarsus penicillatustype, Macropelopia type and Glyptotendipes pallens-type. Average abundance of Paratanytarsus penicillatus-type and Psectrocladius sordidellustype increased (0.1 HC·cm<sup>-3</sup> vs 1.3 HC·cm<sup>-3</sup> and 0.8 HC cm<sup>-3</sup> vs 1.2 HC·cm<sup>-3</sup>, respectively) after the introduction of goldfish, while the Glyptotendipes pallens-type was absent in the fishless group  $(0.0 \text{ HC} \cdot \text{cm}^{-3} \text{ vs} \quad 0.8 \text{ HC} \cdot \text{cm}^{-3})$ ; *Micropsectra* type A and *Macropelopia* type decreased their abundance  $(1.6 \text{ HC} \cdot \text{cm}^{-3} \text{ vs } 0.4 \text{ HC} \cdot \text{cm}^{-3} \text{ and } 1.2 \text{ HC} \cdot \text{cm}^{-3} \text{ vs}$ 0.1 HC·cm<sup>-3</sup>, respectively). After the introduction of several fish species during the stocking phase (Carp introduction), the main changes in the chironomid community were a reduction in of Micropsectra-type A and Micropsectra contractatype, Micropsectra insignilobolus-type increase in the abundance of the Chironomus plumosus-type, Parachironomus varus-type and Glypotendipes pallenstype. Macropelopia type, Procladius sp., Paralimno phyes sp., Limnophyes sp. and Micropsectra insignilobus-type species were absent in this phase. Finally, with the introduction of the Pike group there was an increase in the abundance of Polypedilum  $(0.1 \text{ HC} \cdot \text{cm}^{-3} \text{ vs})$ *nubifer*-type 1.0 HC·cm<sup>-3</sup>), *Micropsectra* contracta-type (0.6 HC·cm<sup>-3</sup> vs 0.7 HC·cm<sup>-3</sup>) and Psectrocladius sordidellus-type (1.3 HC·cm<sup>-3</sup> vs 1.4 HC·cm<sup>-3</sup>) and a decrease in the abundance of Paratanytarsus penicillatus-type  $(1.3 \text{ HC} \cdot \text{cm}^{-3} \text{ vs})$ 0.9 HC·cm<sup>-3</sup>), *Chironomus* plumosus-type (1.3 HC·cm<sup>-3</sup> vs 1.1 HC·cm<sup>-3</sup>) and Glypotendipes pallens-type (1.2 HC·cm<sup>-3</sup> vs 1.1 HC·cm<sup>-3</sup>).

**Table 4.**Results of one-way ANOSIM tests (global and pairwise tests) and SIMPER dissimilarity results based on chironomid assemblages in the studied sediment core, in relation to the predator introduction. ↑↓indicate the direction of percentage change among different predator introduction.

ANOSIM	R statistic	% Significance level	% Dissi	SIMPER results
				Taxa most responsible for dissimilarity (%)
Global test	0.78	0.1		
Pairwise comparison	l			
Pike vs carp	0.54	0.1	26.9	↑ <i>Polypedilum nubifer</i> -type (25.5)
				↑ Micropsectra contracta-type (17.6)
				↓ Parachironomus varus-type (14.6)
				↓ Paratanytarsus penicillatus-type (12.5)
Carp vs goldfish	0.50	0.1	37.9	↓ Micropsectra contracta-type (22.5)
				↑ Glypotendipes pallens-type (14.9)
				↓ Micropsectra-type A (14.1)
Goldfish vs fishless	0.82	0.1	53.2	† Paratanytarsus penicillatus-type (15.5)
				↓ <i>Macropelopia</i> type (13.2)
				$\downarrow$ <i>Polypedilum nubifer</i> -type (11.5)

The differences in assemblage composition associated with the introduction of different predators were further supported by the PCO analyses (Fig. 5a). There was a significant difference of dispersions (PERMDISP; F = 5.33; p < 0.005) after the predator introduction (e.g. Goldfish group –  $11.2 \pm 2.0 \, \text{HC} \cdot \text{cm}^{-3}$ ), whereas fishless lake samples formed a distinct cluster with comparatively little variation ( $21.05 \pm 1.3 \, \text{HC} \cdot \text{cm}^{-3}$ ).

# 3.2.2. Feeding group composition

ordered by taxonomic composition similarities, sediment layers were grouped according to different times/types of predator introduction (Fig. 5a). However, these differences dissipated when plotting samples by chironomids' feeding group similarities (Fig. 5b). The first axis of the ordination is positively correlated with the presence of fish in the lake (PCO1 explained 89.2% of total variation). ANOSIM analysis revealed significant differences in feeding group composition between introduction phase (R = 0.51; p < 0.001; see Table 5). Pairwise comparison also revealed that the first introduction (Caurassius auratus) resulted in higher significant difference in feeding groups composition (R = 0.64; p > 0.001) than in subsequent phases. SIMPER results revealed changes in the absolute concentration of HC of detritivores (3.7 HC·cm<sup>-3</sup> vs 1.6 HC·cm<sup>-3</sup>), predators (2.0 HC·cm<sup>-3</sup> vs 0.1 HC·cm<sup>-3</sup>) and grazers (0.1 HC·cm<sup>-3</sup> vs 0.5 HC·cm<sup>-3</sup>), with an average dissimilarity of 32.6% between fishless and goldfish groups.

With the introduction of the Carp, the chironomid feeding group composition also changed, mainly as result of the absence of predators, an increase of grazers (0.5 HC·cm<sup>-3</sup> vs 0.7 HC·cm<sup>-3</sup>), and a decrease in the abundance in detritivorous taxa (1.7 HC.cm<sup>-3</sup> vs 1.0 HC·cm<sup>-3</sup>). Finally, with the introduction of the Pike group, there the abundance of grazers decreased further (0.7 HC·cm<sup>-3</sup> vs 0.3 HC·cm<sup>-3</sup>). PCO analyses also indicated changes in the feeding structure of assemblages between the different times/types of introductions (Fig. 5b). Predators and grazers were the two main feeding groups contributing to the PCO1 scores. Predators were associated with positive PCO1 scores, and grazers with negative PCO1 scores.

**Table 5.**Results of one-way ANOSIM tests (global and pairwise tests) and SIMPER dissimilarity results based on chironomid feeding groups in the studied sediment core, in relation to the predator introduction. ↑↓indicate the direction of percentage change among different predator introduction.

ANOSIM	R statistic	% Significance level	% Dissi	SIMPER results
				Taxa most responsible for dissimilarity (%)
Global test	0.51	0.1		
Pairwise comparison	l			
Pike vs carp	0.52	0.1	25.9	<i>↓ Grazer</i> (50.2)
				↑ Detritivorous (46.8)
Goldfish vs carp	0.16	2.0	30.0	↓ Detritivorous (72.1)
				↑ <i>Grazer</i> (31.3)
				↓ Predator (6.6)
Goldfish vs fishless	0.64	0.1	53.4	↓ Detritivorous (48.5)
				↓ Predator (39.5)
				↑ <i>Grazer</i> (12.0)

#### 4. Discussion

The presence or absence of top predators was found to have a strong effect on the chironomid assemblage structure in Lake Azul, as revealed by PCO, ANOSIM and SIMPROF analyses (Table 4 and Table 5 and Fig. 4 and Fig. 5). This is consistent with other findings comparing the community structure of fishless and fish containing lakes (e.g., Schilling et al., 2009). In fact, the presence of fish plays a strong role in shaping the structure of most aquatic insects communities in lakes, sometimes greater than the role of lake origin physiography (Bendell McNicol. 1987, Binckley and Resetarits, 2005 and Schilling et al., 2009). Fish preferentially prey on large insects (Pope and Hannelly, 2013), such as Ephemeroptera, Trichoptera and Odonata, which are poorly represented in the Azores archipelago (Raposeiro et al., 2012 and Raposeiro et al., 2016). Chironomids, however, being the most abundant and diverse family of freshwater macroinvertebrates in the Azores archipelago (Raposeiro al., 2009 and Raposeiro et al., 2012), are the available prey for introduced predators. Studies elsewhere have shown predation by fish to be an important driver in shaping chironomid communities (Goyke and Hershey, 1992, Milardi et al., 2016, Mousavi et al., 2002, Rieradevall et al., 1995 and Sayer et al., 2016).

Understanding how fish introductions might be driving changes in chironomid community is not straightforward due to scarce information available about the ecology of most Azorean midge taxa. However, the ecological requirements of chironomid taxa have universal validity because even though the species might not be the same from one region to another, genera display comparable ecological requirements (Brundin, 1956, Mousavi et al., 2002, Oliver, 1971 and Saether, 1975). Many of the chironomid genera present in Lake Azul have a Holarctic distribution (Raposeiro et al., 2009) and their ecology is well studied, and so we can infer tentative conclusions about their response to predator introductions in Azorean lakes.

### 4.1. Fishless conditions (until ca. 1790 CE)

Prior to introduction of predators in Lake Azul the concentration of head capsules is higher indicating that chironomid assemblages were more abundant in the past. The exception occurred during the volcanic eruptive phase (Unit 1) when falling ash increased the sedimentation rate and hence diminished the concentration of chironomids in the sediment. Tephra inputs into the lake during volcanic eruptions

led to the complete absence of chironomid head capsules, most probably either by the dilution effect of the almost instantaneous deposition of large amount of particulate sediments, or because of unsuitable extreme volcanic conditions for most species to survive. A later recovery of the chironomid assemblages occurred once the tephra deposition had terminated (± 2 years). A similar pattern was observed in Lake Mascardi, in Argentina, where Massaferro and Corley (1998) found a complete absence of chironomid head capsules, followed by sharp changes in chironomid diversity after an eruptive episode.

The dominant taxa, Micropsectra-type A, Micropsectra contracta-type and Macropelopia are considered indicators of good water quality including oxygen-rich conditions (Mousavi et al., 2002 and Oliver, 1971) and low TOC content ( Brodersen and Ouinlan, 2006 and Brooks et al., 2007). Some *Micropsectra* species dominate deep ultraoligotrophic alpines lakes (Frossard et al., 2014 and Frossard et al.. 2013), while Macropelopia is characteristic of acidic lakes 2007 and Brundin, (Brooks et al.. 1956). Tanypodinae distribution and abundance is strongly associated with the absence of fish (Ganshorn, 2002). Moreover, species associated with fishless habitats, such as Macropelopia and Procladius, tend to be large, active free-swimmers, compared with the small, slow-moving, tube-dwelling taxa that cohabit with fishes ( Mousavi al.. 2002 and Oliver, 1971). Our results corroborate the descriptions of the Azorean chronicler, Gaspar Fructuoso (1522-1591), who highlighted the clean waters of Lake Azul. Probably, at his time, in XVI<sup>th</sup> century, Lake Azul had effective trophic functioning, explaining the small organic matter accumulation in the sediment.

In addition to fishes, climate oscillations, volcanic eruptions and anthropogenic activities in the catchment could play a role in shaping the chironomid assemblages. The occurrence of some thermophilic taxa, such as *Chironomus plumosus*-type seem to be controlled by climate factors (Brooks, 2000 and Heiri et al., 2011). In lake Azul, they were present during the period of 1280–1440 CE, the latest stages of the warm and arid

Medieval Climate Anomaly, and absent during the Little Ice Age (1450–1700 CE). On Pico, another island in the Azores archipelago, Björck et al. (2006), defined a transition from dry to wet conditions (c. 1450–1550 CE). According to Rull et al. (submitted), Azul lake level progressively rose from 1289–1771 CE, suggesting a general trend from drier to wetter climate.

### 4.2. Goldfish introduction (ca. 1787 CE)

At about 1787 CE (near 36 cm of core depth) distinct changes occurred in chironomid concentration and diversity, as well as in the organic matter composition (Fig. 3, Fig. 5 and Fig. 6), which correspond to the first introduction of a top predator (Carassius auratus) in the lake (Table 2). The main changes in the chironomid assemblage were associated with a substantial reduction in the numbers of chironomid head capsules, changes in the composition of the chironomid assemblage, and changes in the structure of the feeding groups of chironomids. These results suggest that predators had a strong effect on chironomid assemblages, exploiting the initial high densities of these invertebrates. The presence of large, free-swimming larvae, more vulnerable to for fish predation, such as Macropelopia, were more abundant at times of the fishless lake, consistent with the pattern found in the literature (Becker et al., 2010). Several authors reported a rapid increase in abundance of Goldfish in Lake Azul. For example, (Walker, 1886) stated: "In these waters are to be found innumerable golden carp (Carassius auratus) [...]. The size that these fish have here attained, in spite of the apparent scarcity of food and grasses, is astonishing, and is certainly an inducement to other wealthy proprietors to stock the numerous lakes in the island with this valuable food supply."

Coinciding with the introduction of *Carassius auratus* an increase in the percentages of carbon and of nitrogen in the sediment was observed. This is probably related to the detritivorous bottom feeding strategy of goldfish. Goldfish consume benthic invertebrates and macrophytes, and additionally release nutrients into the water from the sediment (Richardson et al., 1995) and by excretion (Lamarra, 1975). The nutrients originally present in the sediment would be a new source of N and P to

the primary producers when sediments are resuspended by disturbance due to fishes' foraging behaviour. This nutrient load was amplified by the increase in anthropogenic activities in the catchment, especially cutting of native vegetation for timber, and land clearing for agriculture and livestock production (Moreira, 1987 and Rull et al., 2016). The introduction of fish affected the type and ratio of nutrients available in the system. The change in nutrient availability lead to a change primary production rates and a shift in the predator:grazer ratio was observed. The introduction of Goldfish coincided with an increase in chironomid grazer abundance, with the appearance of the littoral Polypedilum nubifer-type, and the increase of Paratanytarsus penicillatus-type. Both these taxa are associated with macrophyte Myriophyllum which was recorded at this time (Rull et al., submitted.). Macrophytes provide a refuge from top predators and a habitat for macrophyte-associated species (Langdon et al., 2010). The reduction in the concentration of head capsules of the free-swimming larvae of predaceous tanypods after the fish introduction suggests increased predation.

Other paleoecological studies in Azorean lakes have focused on changes in chironomid abundance and Cladocera associated with fish introductions (Buchaca et al., 2011 and Skov et al., 2010). However, these studies only examined changes from ca. 1860 CE, in Fogo Lake, and from ca. 1960 CE in Furnas Lake, missing the first fish introductions.

### 4.3. Fish stocking introductions (1879 CE)

Fish stocking in Azorean lakes started in 1879 CE when several introductions took place (see Table 2) and stocking continues today. A change at core depth 20 cm (ca. 1875 CE) is indicated by ANOSIM analysis mostly due to the decrease in abundance of cold and oligotrophic taxa, such as Micropsectra type A and Micropsectra contracta-type (Brooks et al., 2007 and Heiri et al., 2011), and an increase in the abundance of warmer and meso/eutrophic taxa Chiromonus plumosus-type and Glyptotendipes pallens-type (Brooks et al., 2007 and Osborne et al., 2000). This suggests that the introduced fish species had large effect on chironomid assemblages. Moreira da Silva and Cabral (1983) conducted a survey of the fish fauna of Lake Azul, and reported the presence of chironomid in the of Carassius diet auratus, Cyprinus carpio and Perca fluviatilis. These findings are similar to others studies that highlighted benthic invertebrates as a significant part of the diet of Achondrostoma oligolepis, Cyprinus carpio, Micropterus salmoides and Perca fluviatilis whose abundance led to a reduction of benthic invertebrate abundance, diversity, evenness, and richness (Lammens and Hoogenboezem, 1991, Miller and Crowl, 2006 and Rieradevall et al., 1995). Also, Weber and Brown (2009) reported a decreased of macroinvertebrates abundance as a direct response to *C. carpio* introduction in lakes.

The observed increase in the percentages of both carbon and nitrogen in the sediments (Fig. 6) is probably related to the Cyprinidae feeding strategy (C. carpio and A. oligolepsis). Cyprinids connect pelagic and benthic food webs through benthic scavenging activities and via excretion (Lamarra, 1975). For example, the carp bottom-feeding mode, sucking food along with sediment, and discarding inedible material (Lammens and Hoogenboezem, 1991), may result in consumption or uprooting of macrophytes, and resuspension of algal cells and particules from the sediment and therefore increasing nutrient and turbidity levels (Miller and Crowl, 2006 and Richardson et al., 1995). Moreira da Silva and Cabral (1983) reported that the gut contents of the Cyprinidae fishes present in Lake Azul were mainly diatoms (Aulacoseira sp., Epithemia sp., Navicula sp. commonly found in and *Fragilaria* sp.) sediments of Azorean lakes (Pereira et al., 2014). Carp also excrete huge quantities of nutrients into the water column that become available to algal communities accelerating their growth production (Matsuzaki et al., 2007).

Bottom-up theory predicts that this increase in nutrients should result in increased phytoplankton, enhancing eutrophication (Drenner and Hambright, 1999). These changes lead to an increase of grazer taxa in chironomid-feeding groups (Fig. 5). Similar results were reported from Fogo lake, where carp introduction was followed by a major decrease in the abundance of chironomids and an increase in nitrogen and carbon loads resulting in a turnover from a benthic to a pelagic ecosystem (Skov et al.,

2010). The disturbance of the sediment caused by the carp may have increased turbidity (Miller and Crowl, 2006 and Richardson et al., 1995) therefore reducing the light availability and consequently algal production, leading to a change in the oxygen conditions in the hypolimnion. In the stratified zone of lakes like Lake Azul, the reduction in oxygen supply, food quantity and quality are the most important factors shaping the composition of the profundal chironomid fauna (Frossard et al., 2014, Frossard et al., 2013 and Heinis and Davids, 1993). Behavioral and physiological adaptations of profundal taxa make them less sensitive to variations in the oxygen availability (Frossard et al., 2014, Frossard et al., 2013 and Heinis and Crommentuiin. 1992). Micropsectra, which dominated prior to fish introduction, prefers oxygenrich environments, especially above the stratified zone (Frossard et al., 2014). Favourable oxygen conditions prevailed in the hypolimnion of Lake Azul from at least 1280 CE to the time of the fish stocking (Carp introduction). After that, there was a change profundal drastic in chironomids assemblages suggesting severe hypolimnetic oxygen conditions. From 1879 CE, the rapid decrease in the majority of oxyphilous profundal taxa infer hypoxia, reinforced by the appearance of Chironomus and Procladius, two taxa that are well adapted to live in low oxygen environments (Little et al., 2000). At present, Lake Azul is monomictic, developing anoxia in the hypolimnion during summer stratification (Raposeiro et al., 2016).

# 4.4. Pike introduction (1979 CE)

Pike was first stocked in Lake Azul in 1979 CE and again in 1991 CE (Flor de Lima, 1993 and Moreira da Silva and Cabral, 1983). The chironomid assemblage exhibited a progressive compositional change following the time of pike introduction. Polypedilum nubifer-type and Micropsectra contracta-type became more and Paratanytarsus penicillatus-type decreased. These changes lead to a change in the chironomid-feeding group from a co-dominance during the carp phase to a clear dominance of detritivorous taxa. The most likely explanation is the cascading effects of pike predation on the existing fish species. As pike is an opportunistic predator that had been associated to the decline and erradication of several fish species (Sepulveda et al., 2013). The decrease in the abundance of the fishes that include chironomid as significant part of the diet, leads to a significant effect on chironomid assemblages. There was a significant increase in numbers of *Esox lucius* captured from 0.2% to 5%, while there was a sharp decline in captures of *Perca fluviatlis* from 89.9% to 58% (Borges, 2001 and Moreira da Silva and Cabral, 1983).

In fact, pike stockings are used worldwide in lake restoration projects (Jeppesen and Sammelkorpi, 2002), with the objective of increasing predation pressure on young zooplanktivorous fish, such as roach Rutilus rutilus, carp Cyprinus carpio, and perch P. fluviatilis, that predate on and limit zooplankton invertebrate and densities (Sondergaard et al., 2007). Piscivores such as pike diminish abundance of their fish prey, and consequently reduce predation on large zooplankton as well as fish-induced resuspension of sediments (Weber and Brown, 2009). This results in reduced release of nutrients from sediments into the water column (Weber and Brown, 2009). Following the introduction of pike into Lake Azul there was a decrease in carbon and nitrogen in the sediment (Fig. 6).

### 5. Conclusions and final remarks

The introduction of top predators markedly affected the chironomid assemblages of the lacustrine ecosystems of Lake Azul. The results also highlight that not all taxa are affected equally. Volcanic eruptions, climate oscillations and anthropogenic activities play an additional role in shaping and structuring the lake biotic communities. The most significant change in Lake Azul occurred with the first introduction of fish (Goldfish), when there were significant changes in the abundance, composition and structure of the chironomid feeding groups. The subsequent carp introduction further changed the composition of the chironomid assemblage and modified the structure of the feeding groups of chironomids, probably via direct predation and cascading impact. The carp introduction, changed the profundal chironomids assemblage hypolimnetic conditions, probably oxygen increasing eutrophication processes in the lake.

For lakes in the Azores archipelago, chironomid species such as free-swimming larvae of predaceous tanypods

(e.g. *Macropelopia*), *Micropsectra* and *Polypedilum nubifer*-group, appears sensitive to the introduction of top predators, while during the fishless lake period *Chironomus plumosus*-type, owing to their ecological temperature requirements, seem to be more triggered by climate fluctuations.

# Acknowledgments

Part of this study was financed by the Fundo Regional da Ciência Tecnologia (M3.1.7/F/009/2011) and the PaleoNAO and RapidNAO projects of the Spanish Ministry of Education (CGL2010-15767 and CGL2013-40608-R, respectively). PMR was supported by Fundação para Ciência e Tecnologia (SFRH/BPD/99461/2014). AH was supported the Portuguese Science by Foundation (FCT) through a post-doctoral grant (SFRH/BPD/79923/2011). This work was also funded by FEDER funds through the Operational Programme for Competitiveness **Factors** COMPETE and by National Funds through FCT -Foundation for Science and Technology under the UID/BIA/50027/2013 and POCI-01-0145-

FEDER-006821. We thank to Erik Zettler for the revision of the English along the manuscript. We thank the two anonymous reviewers whose comments/suggestions helped improve and clarify this manuscript. We thank the Freshwater Ecology Group from the University of the Azores for all the help in field and laboratory work. The surveys performed comply with the current laws of Portugal.

# References

- Anderson, M.J., Braak, C.J.F., 2003. Permutations test for multi-factorial analysis of variance. J. Stat. Comput. Simul. 73, 85–113.
- Anderson, M.J., Gorley, R.N., Clarke, K.R., 2008. PERMANOVA + for PRIMER: Guide to Software and Statistical Methods. PRIMER-E, Plymouth, UK.
- Armitage, P., Cranston, P.S.V., Pinder, L.C.V., 1995. The Chironomidae - The Biology and Ecology of Non-Biting Midges. Chapman & Hall, London.

- Becker, N., Petric, D., Zgomba, M., Boase, C., Madon, M., Dahl, C., Kaiser, A., 2010. Mosquitoes and Their Control. Springer, London.
- Belle, S., Verneaux, V., Millet, L., Etienne, D., Lami, A., Musazzi, S., Reyss, J.-L., Magny, M., 2016. Climate and human land-use as a driver of Lake Narlay (Eastern France, Jura Mountains) evolution over the last 1200 years: implication for methane cycle. J. Paleolimnol. 55:83–96. http://dx.doi.org/10.1007/s10933-015-9864-0.
- Bendell, B.E., McNicol, D.K., 1987. Fish predation, lake acidity and the composition of aquatic insect assemblages. Hydrobiologia 150, 193–202.
- Berg, M.B., Cranston, P.S., Pinder, L.C.V., 1995. 7
  Larval food and feeding behaviour. In: Armitage, P.D.
  (Ed.), The Chironomidae: Biology and Ecology of Non-Biting Midges. Chapman & Hall, London, pp. 136–168.
- Binckley, C.A., Resetarits, W.J., 2005. Habitat selection determines abundance, richness and species composition of beetles in aquatic communities. Biol. Lett. 1, 370.
- Bio, A., Couto, A., Costa, R., Prestes, A., Vieira, N., Valente, A., Azevedo, J., 2008. Effects of fish removal in the Furnas Lake, Azores. Arquipelago - Life Mar. Sci. 25, 77–87.
- Björck, S., Rittenour, T., Rosén, P., França, Z., Möller, P., Snowball, I., Wastegard, S., Bennike, O., Kromer, B., 2006. A Holocene lacustrine record in the central North Atlantic: proxies for volcanic activity, short-term NAO mode variability, and long-term precipitation changes. Quat. Sci. Rev. 25, 9–32.
- Blocksom, K.A., Kurtenbach, J.P., Klemm, D.J., Fulk, F.A., Cormier, S.M., 2002. Development and evaluation of the Lake Macroinvertebrate Integrity Index (LMII) for New Jersey Lakes and reservoirs. Environ. Monit. Assess. 77, 311–333.
- Borges, I., 2001. Diversidade e abundância ictiológica da Lagoa das Sete Cidades (São Miguel, Açores). Departamento de Biologia. Universidade dos Açores, Ponta Delgada, p. 45.
- Brodersen, K.P., Quinlan, R., 2006. Midges as palaeoindicators of lake productivity, eutrophication and hypolimnetic oxygen. Quat. Sci. Rev. 25:1995–2012.
  - http://dx.doi.org/10.1016/j.quascirev.2005.03.020

- Brooks, S.J., 2000. Late-glacial fossil midge stratigraphies (Insecta: Diptera: Chironomidae) from the Swiss Alps. Palaeogeogr. Palaeoclimatol. Palaeoecol. 159, 261–279.
- Brooks, S.J., Bennion, H., Birks, H.J.B., 2001. Tracing lake trophic history with a chironomid–total phosphorus inference model. Freshw. Biol. 46:513–533. <a href="http://dx.doi.org/10.1046/j.1365-2427.2001.00684.x">http://dx.doi.org/10.1046/j.1365-2427.2001.00684.x</a>
- Brooks, S.J., Langdon, P.G., Heiri, O., 2007. The Identificiation and Use of Palaeartic Chironomidae Larvae in Palaeoecology. Quarternary Research Association, London.
- Brundin, L., 1956. Die bodenfaunistischen Seetypen und ihre Anwendbarkeit auf die Sudhalbkugel. Zugleich eine Theorie der produktionsbiologischen Bedeutung der glazialen Erosion. 37. Institute of Freshwater Research, pp. 186–235.
- Buchaca, T., Skov, T., Amsinck, S., Gonçalves, V., Azevedo, J., Andersen, T., Jeppesen, E., 2011. Rapid ecological shift following Piscivorous fish introduction to increasingly eutrophic and warmer Lake Furnas (Azores archipelago, Portugal): a paleoecological approach. Ecosystems 14:458–477. http://dx.doi.org/10.1007/s10021-011-9423-0
- Bystrom, P., Karlsson, J.A.N., Nilsson, P.E.R., Van Kooten, T., Ask, J., Olofsson, F., 2007. Substitution of top predators: effects of pike invasion in a subarctic lake. Freshw. Biol. 52: 1271–1280. http://dx.doi.org/10.1111/j.1365-2427.2007.01763.x
- Cao, Y., Zhang, E., Langdon, P.G., Liu, E., Shen, J., 2014. Chironomid-inferred environmental change over the past 1400 years in the shallow, eutrophic Taibai Lake (south-east China): separating impacts of climate and human activity. The Holocene http://dx.doi.org/10.1177/0959683614522308
- Clarke, K.R., Gorley, R.N., 2006. PRIMER v6: User manual/tutorial. PRIMER-E, Plymouth, UK (115 pp.).
- Costa, A.C., Correia, A.M., Rodrigues, L., 1996. Monitoring a population of *Procambarus clarkii* (Decapoda, Cambaridae) in São Miguel (Azores Portugal). Freshw. Crayfish 11, 203–212.
- Drenner, R.W., Hambright, K.D., 1999. Biomanipulation of fish assemblages as a lake restoration technique. Arch. Hydrobiol. 146, 129–165.
- Du, X., García-Berthou, E., Wang, Q., Liu, J., Zhang, T., Li, Z., 2015. Analyzing the Importance of Top-down

- and Bottom-up Controls in Food Webs of Chinese Lakes through Structural Equation Modeling.
- Findlay, D.L., Vanni, M.J., Paterson, M., Mills, K.H., Kasian, S.E.M., Findlay, W.J., Salki, A.G., 2005. Dynamics of a boreal lake ecosystem during a long-term manipulation of top predators. Ecosystems 8:603–618. <a href="http://dx.doi.org/10.1007/s10021-005-1221-0">http://dx.doi.org/10.1007/s10021-005-1221-0</a>
- Flor de Lima, H.M.Q., 1993. Contribuição para o estudo ictiológico das lagoas das Furnas e Sete Cidades, Estudos, experimentação e divulgação. Secretaria Regional da Agricultura e Pescas, Ponta Delgada, p. 99.
- Fritts, T.H., Rodda, G.H., 1998. The role of introduced species in the degradation of island ecosystems: a case history of Guam. Annu. Rev. Ecol. Syst. 29, 113–140.
- Fritz, S.C., Juggins, S., Battarbee, R.W., Engstrom, D.R., 1991. Reconstruction of past changes in salinity and climate using a diatom-based transfer function. Nature 352, 706–708.
- Frossard, V., Millet, L., Verneaux, V., Jenny, J.-P., Arnaud, F., Magny, M., Perga, M.-E., 2014. Depth-specific responses of a chironomid assemblage to contrasting anthropogenic pressures: a palaeolimnological perspective from the last 150 years. Freshw. Biol. 59:26–40. http://dx.doi.org/10.1111/fwb.12243
- Frossard, V., Millet, L., Verneaux, V., Jenny, J.-P., Arnaud, F., Magny, M., Poulenard, J., Perga, M.-E., 2013. Chironomid assemblages in cores from multiple water depths reflect oxygen-driven changes in a deep French lake over the last 150 years. J. Paleolimnol. 50:257–273. <a href="http://dx.doi.org/10.1007/s10933-013-9722-x">http://dx.doi.org/10.1007/s10933-013-9722-x</a>
- Fructuoso, G., 1977. Livro Quarto das Saudades da Terra. Instituto Cultutal de Ponta Delgada, Ponta Delgada (1593 pp.).
- Ganshorn, K.D., 2002. Secondary Production, Trophic Position, and Potential for Accumulation of Polycyclic Aromatic Hydrocarbons in Predatory Diptera in Four Wetlands of the Athabasca Oil Sands, Alberta, Canada. University of Windsor (Canada), Ann Arbor, p. 258.
- Gilinsky, E., 1984. The role of fish predation and spatial heterogeneity in determining benthic community structure. Ecology 65, 455–468.

- Godman, 1870. Natural History of the Azores, or Western Islands. J. Van Voorst, London.
- Gonçalves, V., 2008. Contribuição do estudo das microalgas para a avaliação da qualidade ecológica das lagoas dos Açores: fitoplâncton e diatomáceas bentónicas. Universidade dos Açores, Ponta Delgada.
- Goyke, A., Hershey, A., 1992. Effects of fish predation on larval chironomid (Diptera: Chironomidae) communities in an arctic ecosystem. In: O' Brien, W.J. (Ed.), Toolik Lake. Springer Netherlands, pp. 203–211.
- Gurevitch, J., Padilla, D.K., 2004. Are invasive species a major cause of extinctions? Trends Ecol. Evol. 19:470–474.
  - http://dx.doi.org/10.1016/j.tree.2004.07.005
- Heinis, F., Davids, C., 1993. Factors governing the spatial and temporal distribution of Chironomid larvae in the Maarsseveen lakes with special emphasis on the role of oxygen conditions. Neth. J. Aquat. Ecol. 27:21–34. http://dx.doi.org/10.1007/BF02336926
- Heinis, F.H., Crommentuijn, T., 1992. Behavioural responses tochanging oxygen concentrations of deposit feeding chi-ronomid larvae (Diptera) of littoral and profundal habitats. Arch. Hydrobiol. 124, 173–185.
- Heiri, O., Brooks, S.J., Birks, H.J.B., Lotter, A.F., 2011. A 274-lake calibration data-set and inference model for chironomid-based summer air temperature reconstruction in Europe. Quat. Sci. Rev. 30:3445– 3456.
  - http://dx.doi.org/10.1016/j.quascirev.2011.09.006
- Heiri, O., Brooks, S.J., Renssen, H., Bedford, A., Hazekamp, M., Ilyashuk, B., Jeffers, E.S., Lang, B., Kirilova, E., Kuiper, S., Millet, L., Samartin, S., Toth, M., Verbruggen, F., Watson, J.E., van Asch, N., Lammertsma, E., Amon, L., Birks, H.H., Birks, H.J.B., Mortensen, M.F., Hoek, W.Z., Magyari, E., Muñoz Sobrino, C., Seppä, H., Tinner, W., Tonkov, S., Veski, S., Lotter, A.F., 2014. Validation of climate model-inferred regional temperature change for late-glacial Europe. Nat. Commun. :5 http://dx.doi.org/10.1038/ncomms5914
- Jeppesen, E., Sammelkorpi, I., 2002. In: Perry, M., Davy, T. (Eds.), Lakes. Handbook of Restoration Ecology Cambridge University Press, Cambridge, pp. 297–324.
- Johnson, M.G., Kelso, J.R.M., McNeil, O.C., Morton, W.B., 1990. Fossil Midge Associations and the Historical Status of Fish in Acidified Lakes.

- Kottelat, M., Freyhof, J., 2007. Handbook of European Freshwater Fishes. Publications Kottelat, Cornol, Switzerland.
- Lamarra, V., 1975. Digestive activities of carp as a major contributor to the nutrient loading of lakes. Verh. Internat. Verein Limnol. 2461–2468.
- Lammens, E., Hoogenboezem, W., 1991. Diets and feeding behavior. In: Winfield, I., Nelson, J. (Eds.), Cyprinid Fishes. Chapman and Hall, London, pp. 353–376.
- Langdon, P.G., Ruiz, Z.O.E., Wynne, S., Sayer, C.D., Davidson, T.A., 2010. Ecological influences on larval chironomid communities in shallow lakes: implications for palaeolimnological interpretations. Freshw. Biol. 55:531–545. http://dx.doi.org/10.1111/j.1365-2427.2009.02345.x
- Little, J.L., Hall, R.I., Quinlan, R., Smol, J.P., 2000. Past trophic status and hypolimnetic anoxia during eutrophicaton and remediation of Gravenhurst Bay, Ontario: comparison of diatoms, chironomids, and historical records. Can. J. Fish. Aquat. Sci. 57:333–341. http://dx.doi.org/10.1139/f99-235
- Massaferro, J., Corley, J., 1998. Environmental disturbance and chironomid palaeodiversity: 15 kyr BP of history at Lake Mascardi, Patagonia, Argentina. Aquat. Conserv. Mar. Freshwat. Ecosyst. 8:315–323. <a href="http://dx.doi.org/10.1002/(SICI)1099-0755(199805/06)8:3b315:AID-AQC289N3.0.CO;2-A">http://dx.doi.org/10.1002/(SICI)1099-0755(199805/06)8:3b315:AID-AQC289N3.0.CO;2-A</a>.
- Matias, M.G., Pereira, C.L., Raposeiro, P.M., Gonçalves, V., Cruz, A.M., Costa, A.C., Araújo, M.B., 2016. Divergent trophic responses to biogeographic and environmental gradients. Oikos, n/a-n/a. doi:10.1111/oik.02604
- Matsuzaki, S.S., Usio, N., Takamura, N., Washitani, I., 2007. Effects of common carp on nutrient dynamics and littoral community composition: roles of excretion and bioturbation. Fundam. Appl. Limnol./Arch. Hydrobiol. 168:27–38. <a href="http://dx.doi.org/10.1127/1863-9135/2007/0168-0027">http://dx.doi.org/10.1127/1863-9135/2007/0168-0027</a>.
- Medeiros, J., Flores, G., Ribeiro, F., 1983. Dados preliminares sobre o estado trófico da Lagoa das Sete Cidades. Arquipelago Life Mar. Sci. 4, 209–228.
- Miller, S.A., Crowl, T.A., 2006. Effects of common carp (Cyprinus carpio) on macrophytes and invertebrate communities in a shallow lake. Freshw. Biol. 51:85–94. <a href="http://dx.doi.org/10.1111/j.1365-2427.2005.01477.x">http://dx.doi.org/10.1111/j.1365-2427.2005.01477.x</a>.

- Milardi, M., Siitonen, S., Lappalainen, J., Liljendahl, A., Weckström, J., 2016. The impact of trout introductions on macro- and micro-invertebrate communities of fishless boreal lakes. J. Paleolimnol. 55, 273–287.
- Moller Pillot, H.K.M., 2009. Chironomidae Larvae Biology and Ecology of the Chironomini. Brill.
- Moller Pillot, H.K.M., 2014. Chironomidae Larvae Biology and Ecology of the Orthocladiinae. Brill.
- Mooney, H.A., Cleland, E.E., 2001. The evolutionary impact of invasive species. Proc. Natl. Acad. Sci. 98:5446–5451. http://dx.doi.org/10.1073/pnas.091093398.
- Moreira da Silva, A., Cabral, J.L.M.V., 1983. A pesca desportiva nas águas interiores da ilha de São Miguel., Estudos, experimentação e divulgação. Secretaria Regional da Agricultura e Pescas, Ponta Delgada, p. 79.
- Moreira, J.M., 1987. Alguns aspectos de intervenção humana na evolução da paisagem da ilha de S. Miguel (Açores). Serviço Nacional de Parques, Reservas e Conservação da Natureza, Lisboa.
- Mousavi, S.K., Sandring, S., Amundsen, P.A., 2002. Diversity of chironomid assemblages in contrasting subarctic lakes—impact of fish predation and lake size. Arch. Hydrobiol. 154, 461–484.
- Oliver, D.R., 1971. Life history of the chironomidae. Annu. Rev. Entomol. 16:211–230. <a href="http://dx.doi.org/10.1146/annurev.en.16.010171.0012">http://dx.doi.org/10.1146/annurev.en.16.010171.0012</a> 35.
- Osborne, S., Hurrell, S., Simkiss, K., Leidi, A., 2000. Factors influencing the distribution and feeding of the larvae of Chironomus riparius. Entomol. Exp. Appl. 94, 67–73.
- Pereira, C.L., Raposeiro, P.M., Costa, A.C., Bao, R., Giralt, S., Gonçalves, V., 2014. Biogeography and lake morphometry drive diatom and chironomid assemblages' composition in lacustrine surface sediments of oceanic islands. Hydrobiologia 730:93–112. http://dx.doi.org/10.1007/s10750-014-1824-6.
- Pope, K.L., Hannelly, E.C., 2013. Response of benthic macroinvertebrates to whole-lake, non-native fish treatments in mid-elevation lakes of the Trinity Alps, California. Hydrobiologia 714:201–215. http://dx.doi.org/10.1007/s10750-013-1537-2.

- Queiroz, G., Pacheco, J.M., Gaspar, J.L., Aspinall, W.P., Guest, J.E., Ferreira, T., 2008. The last 5000 years of activity at Sete Cidades volcano (São Miguel Island, Azores): implications for hazard assessment. J. Volcanol. Geotherm. Res. 178:562–573. http://dx.doi.org/10.1016/j.jvolgeores.2008.03.001.
- Raposeiro, P.M., Costa, A.C., Frias Martins, A.M., 2011a. On the presence, distribution and habitat of the alien freshwater snail *Ferrissia fragilis* (Tryon, 1863) (Gastropoda: Planorbidae) in the oceanic islands of the Azores. Aquat. Invasions 6, 13–17.
- Raposeiro, P.M., Costa, A.C., Hughes, S.H., 2011b. Environmental factors spatial and temporal variation of chironomid communities in oceanic island streams (Azores archipelago). Ann. Limnol. Int. J. Limnol. 47:325–338. http://dx.doi.org/10.1051/limn/2011048.
- Raposeiro, P.M., Cruz, A.M., Hughes, S.J., Costa, A.C., 2012. Azorean freshwater invertebrates: status, threats and biogeographic notes. Limnetica 31, 13–22.
- Raposeiro, P.M., Ferreira, V., Guri, R., Gonçalves, V., Martins, G.M., 2016. Leaf litter decomposition on insular lentic systems: effects of macroinvertebrate presence, leaf species, and environmental conditions. Hydrobiologia:1–15. http://dx.doi.org/10.1007/s10750-016-2852-1.
- Raposeiro, P.M., Hughes, S.J., Costa, A.C., 2009. Chironomidae (Diptera: Insecta) in oceanic islands: new records for the Azores and biogeographic notes. Ann. Limnol. - Int. J. Limnol. 45:59–67. http://dx.doi.org/10.1051/limn/2009012.
- Reimer, P.J., Bard, E., Bayliss, A., Beck, J.W., Blackwell, P.G., Bronk Ramsey, C., Buck, C.E., Cheng, H., Edwards, R.L., Friedrich, M., Grootes, P.M., Guilderson, T.P., Haflidason, H., Hajdas, I., Hatté, C., Heaton, T.J., Hoffmann, D.L., Hogg, A.G., Hughen, K.A., Kaiser, K.F., Kromer, B., Manning, S.W., Niu, M., Reimer, R.W., Richards, D.A., Scott, E.M., Southon, J.R., Staff, R.A., Turney, C.S.M., van der Plicht, J., 2013. IntCal13 and Marine13 Radiocarbon Age Calibration Curves 0–50,000 years cal BP.
- Richardson, M.J., Whoriskey, F.G., Roy, L.H., 1995. Turbidity generation and biological impacts of an exotic fish Carassius auratus, introduced into shallow seasonally anoxic ponds. J. Fish Biol. 47:576–585. <a href="http://dx.doi.org/10.1111/j.1095-8649.1995.tb01924.x">http://dx.doi.org/10.1111/j.1095-8649.1995.tb01924.x</a>.
- Rieradevall, M., García-Berthou, E., Prat, N., 1995. Chironomids in the Diet of Fish in Lake Banyoles (Catalonia, Spain). In: Peter, C. (Ed.), Chironomids.

- From Genes to Ecosystems. CSIRO, Australia, pp. 335–340.
- Rubio-Inglés, M.J., Hernández, A., Sáez, A., Raposeiro, P.M., Vázquez-Loureiro, D., SánchezLópez, G., Masqué, P., Rull, V., Bao, R., Gonçalves, V., Giralt, S., 2016. Novel Dynamic Age Model (DAM) approach for historical environmental and climate reconstructions: the Lake Azul (Azores archipelago, Portugal) study case. Quat. Geochronol. (submitted).
- Rull, V., Arantza, L., Rubio-Inglés, M.J., Giralt, S., Gonçalves, V., Raposeiro, P., Hernández, A., Vázquez-Loureiro, D., Bao, R., Masqué, P., Sáez, A., 2016. Vegetation changes and human impact in the caldera of Sete Cidades (São Miguel, Azores Islands) during the last 700 years: the Lake Azul pollen record. Front. Plant Sci. (submitted).
- Saether, O.A., 1975. Nearctic chironomids as indicators of lake typology. Verh. Int. Ver. Theor. Angew. Limnol. 3127–3133.
- Sayer, C.D., Davidson, T.A., Rawcliffe, R., Langdon, P.G., Leavitt, P.R., Cockerton, G., Rose, N.L., Croft, T., 2016. Consequences of fish kills for long-term trophic structure in shallow lakes: implications for theory and restoration. Ecosystems 19, 1289–1309.
- Sax, D.F., Gaines, S.D., 2008. Species invasions and extinction: the future of native biodiversity on islands. Proc. Natl. Acad. Sci. 105:11490–11497. http://dx.doi.org/10.1073/pnas.0802290105.
- Sax, D.F., Gaines, S.D., Brown, J.H., 2002. Species invasions exceed extinctions on islands worldwide: a comparative study of plants and birds. Am. Nat. 160, 766–783.
- Schilling, E.G., Loftin, C.S., Huryn, A.D., 2009. Macroinvertebrates as indicators of fish absence in naturally fishless lakes. Freshw. Biol. 54:181–202. http://dx.doi.org/10.1111/j.1365-2427.2008.02096.x.
- Sepulveda, A.J., Rutz, D.S., Ivey, S.S., Dunker, K.J., Gross, J.A., 2013. Introduced northern pike predation on salmonids in southcentral Alaska. Ecol. Freshw. Fish 22:268–279. http://dx.doi.org/10.1111/eff.12024.
- Silva, L., Land, E.O., Luengo, J.L.R., Daehler, C., 2008. Biological invasions. In: Silva, L., Land, E.O., Luengo, J.L.R. (Eds.), Invasive Terrestrial Flora & Fauna da Macaronesia. TOP 100 in Azores, Madeira and Canaries, pp. 137–157 (ARENA, Ponta Delgada).
- Skov, T., Buchaca, T., Amsinck, S., Landkildehus, F., Odgaard, B., Azevedo, J., Gonçalves, V., Raposeiro,

- P., Andersen, T., Jeppesen, E., 2010. Using invertebrate remains and pigments in the sediment to infer changes in trophic structure after fish introduction in Lake Fogo: a crater lake in the Azores. Hydrobiologia 654:13–25. http://dx.doi.org/10.1007/s10750-010-0325-5.
- Sondergaard, M., Jeppesen, E., Lauridsen, T.L., Skov, C., Van Nes, E.H., Roijackers, R., Lammens, E., Portielje, R.O.B., 2007. Lake restoration: successes, failures and longterm effects. J. Appl. Ecol. 44:1095–1105. http://dx.doi.org/10.1111/j.1365-2664.2007.01363.x.
- Vallenduuk, H.J., Moller Pillot, H.K.M., 2007. Chironomidae Larvae General Ecology and Tanypodinae. Brill. Valois, Silva, F., 1886. Descrição das águas minerais das Furnas na ilha de São Miguel, Archivo dos Açores. Typografia do archivo dos Açores. (Ponta Delgada). pp. 437–446. Verbruggen, F., Heiri, O., MerilÄInen, J.J., Lotter, A.F., 2011. Subfossil chironomid assemblages in deep, stratified European lakes: relationships with temperature, trophic state and oxygen. Freshw. Biol. 56:407–423. http://dx.doi.org/10.1111/j.1365-2427.2010.02508.x.
- Vicente, A., 1956. Introdução de peixes de água doce nas lagoas de S. Miguel. Açoreana. 5.
- Vitousek, P.M., D'Antonio, C.M., Loope, L.L., Westbrooks, R., 1996. Biological invasions as global environmental change. Am. Sci. 84, 468–478.
- Vodopich, D.S., Cowell, B.C., 1984. Interaction of factors governing the distribution of a predatory aquatic insect. Ecology 65:39–52. http://dx.doi.org/10.2307/1939456.
- Walker, I., Cranston, P.S., Pinder, L.C.V., 1995. Chironomids as indicators of past environmental change. In: Armitage, P.D. (Ed.), The Chironomidae: Biology and Ecology of Non-Biting Midges. Chapman & Hall, London, pp. 405–422.
- Walker, W.F., 1886. The Azores or Western Islands: A Political, Commercial and Geographical Account. Trübne, London.
- Weber, M.J., Brown, M.L., 2009. Effects of common carp on aquatic ecosystems 80 years after "carp as a dominant": ecological insights for fisheries management. Rev. Fish. Sci. 17:524–537. http://dx.doi.org/10.1080/10641260903189243.
- Wilson, R.S., Ruse, L.P., 2005. A Guide to the Identification of Genera of Chironomid Pupal Exuviae Occurring in Britain and Ireland (Incluing Common

Genera from Northern Europe) and their Use in Monitori